


HIGH EFFICIENCY RED 5082-7650 SERIES RED 5082-7700 SERIES



DESCRIPTION

The 5082-7650 and 5082-7700 Series are families of High Efficiency Red and Red seven segment LED displays with 0.43-inch digit height. For maximum ON/OFF contrast, 5082-7650 Series displays have Red face and Red segment color. 5082-7700 Series have Black face and Red segment color.

FEATURES

- Industry-standard 0.43-inch displays
- High Efficiency Red and standard Red models
- Left or right decimal versions
- Common anode or common cathode
- Solid state reliability long operating life
- Impact-resistant plastic construction
- Standard 14 pin DIP configuration
- Categorized for Luminous Intensity
- Wide viewing angle...150°
- Directly compatible with integrated circuits

APPLICATIONS

- Instrumentation
- Point of sale terminals
- Appliances
- Digital clocks
- Industrial control equipment

MODEL NUMBERS				
PART NO.	COLOR	DESCRIPTION		
5082-7650	High Efficiency Red	Common Anode; Left Hand Decimal		
5082-7651	High Efficiency Red	Common Anode; Right Hand Decimal		
5082-7653	High Efficiency Red	Common Cathode; Right Hand Decimal		
5082-7656	High Efficiency Red	Universal Overflow ±1; Right Hand Decimal		
5082-7750	Red	Common Anode; Left Hand Decimal		
5082-7751	Red	Common Anode; Right Hand Decimal		
5082-7756	Red	Universal Overflow ±1; Right Hand Decimal		
5082-7760	Red	Common Cathode; Right Hand Decimal		

5082-7650 SERIES	5082-7750 SERIES
Panelgraphic Scarlet 65	Panelgraphic Red 60
Homalite 100-1670	Homalite 100-1605
Panelgraphic Gray 10	
Homalite 100-126	



PARAMETER	SYMBOL	MIN.	TYP.	MAX.	UNITS	TEST CONDITIONS
5082-7650 SERIES Luminous Intensity	ار	340	840		μcd	I _F =5 mA DC
(Digit average, seven segments Notes 1, 2)			3500 1765		μcd μcd	I _F =20 mA DC I _F =60 mA pk, 1:6 DF
Peak emission wavelength	λ_{p}		630		nm	
Spectral line halfwidth	Δλ1⁄2		40		nm	
Forward voltage	$V_{\scriptscriptstyle F}$		2.0	2.5	V	I _F =20 mA DC
Dynamic resistance	R₀		26		Ω	$I_{\text{FTH,}} V_{\text{FTH}}$
Capacitance	С		35		pf	$V_F = 0$
Reverse current	I _R			100	μA	$V_{R} = 3.0 \text{ V}$
Ratio I _L (max. I _L /min. I _L)	r			2.0:1		I _F =20 mA DC
5082-7750 SERIES Luminous Intensity	l,	320	980		μcd	I _F =20 mA
(Digit average, seven segments Notes 1, 2)			610		μcd	I _F =100 mA Pk 1:10 DF
Peak emission wavelength	λ_{p}		650		nm	
Spectral line halfwidth	Δλ1⁄2		20		nm	
Forward voltage	$V_{\scriptscriptstyle F}$		1.6	2.0	V	I _F =20 mA
Dynamic resistance	R₀		2.0		Ω	$I_{\text{FTH,}} V_{\text{FTH}}$
Capacitance	С		35		pf	$V_F = 0$
Reverse current	l _B			100	μΑ	V _R =5.0 V
Ratio I _L (max. I _L /min. I _L)	r			2.0:1		$I_{\rm F}$ =20 mA

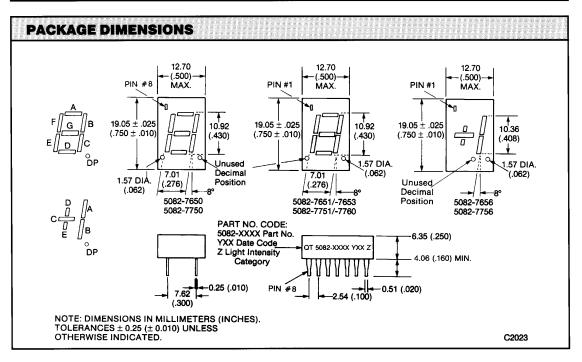
HIGH EFFICIENCY RED		RED		
5082-7650 5082-7651 5082-7653	5082-7656	5082-7750 5082-7751 5082-7760	5082-7756	
840 mW	630 mW	520 mW	390 mW	
-16 mW/C°	-12 mW/C°	-6.9 mW/C°	-5.2 mW/C°	
−40°C to	o +85°C	−40°C to) +85°C	
240 mA	180 mA	200 mA	150 mA	
30 mA	30 mA	25 mA	25 mA	
0.17	0.17		3 V	
	5082-7651 5082-7653 840 mW -16 mW/C° -40°C to	840 mW 630 mW -16 mW/C° -12 mW/C° -40°C to +85°C 240 mA 180 mA 30 mA 30 mA	\$082-7651 \$082-7751 \$082-7653 \$082-7656 840 mW 630 mW -16 mW/C° -12 mW/C° -40°C to +85°C -40°C to 240 mA 180 mA 30 mA 25 mA	

NOTES

- The digit average Luminous Intensity is obtained by summing the Luminous Intensity of each segment and dividing by the total number of segments excluding decimal points. Intensity will not vary more than ±33.3% between all segments within a digit.
 All displays are categorized for Luminous Intensity. The Intensity category is marked on each part as a suffix letter to the part
- number.
- Intensity adjusted for smaller areas of the "+" and decimal points.
 Leads immersed to 1/16 inch from the body of the device. Maximum unit surface temperature is 140°C.
 For flux removal, use Freon TF, Freon TE, Isoproponal, or water up to their boiling points.

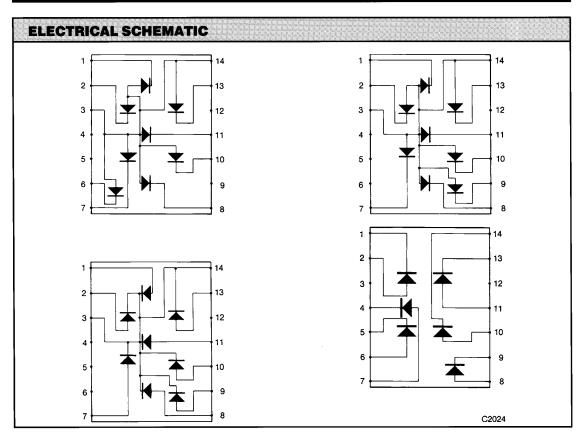


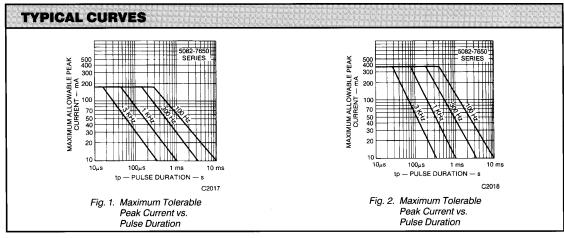
TYPICAL THERMAL CHARACTERISTIC	: \$			
	5082-765X	5082-775X	SYMBOL	TEST CONDITIONS
Thermal resistance junction to ambient	280°C/W 0.1 nm/°C	280°C/W 0.3 nm/°C	$\Theta_{JA} = \Delta \lambda / \lambda T$	I _F =20 mA
Forward voltage temperature coefficient	−2.2 mV/°C	−1.6 mV/°C	$\Delta V_{F}/\Delta T$	$I_F=2 \text{ mA}$



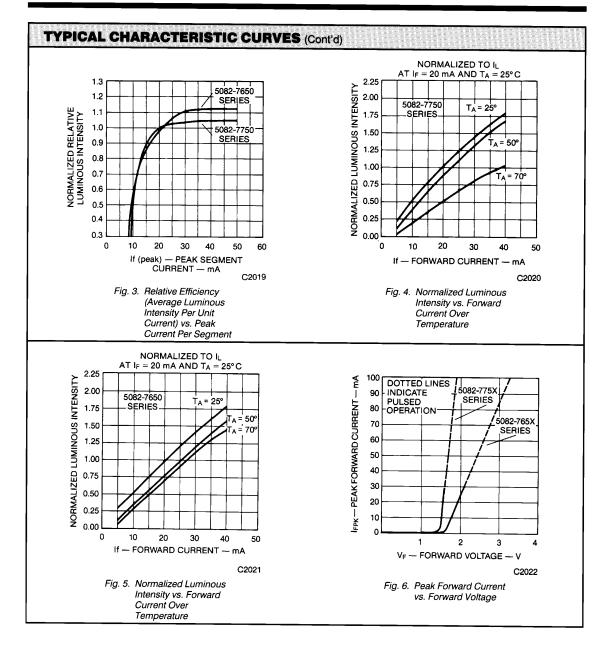
PIN	ELECTRICAL CONNECTIONS						
NO.	A	В	С	D			
	5082-7650/-7750	5082-7651/-7751	5082-7653/-7760	5082-7656/-7756			
1	Cathode A	Cathode A	Anode A	Cathode D			
2	Cathode F	Cathode F	Anode F	Anode D			
3	Common Anode	Common Anode	Common Cathode	No Pin			
4	No Pin	No Pin	No Pin	Cathode C			
5	No Pin	No Pin	No Pin	Cathode E			
6	Cathode D.P.	No Connection	No Connection	Anode E			
7	Cathode E	Cathode E	Anode E	Anode C			
8	Cathode D	Cathode D	Anode D	Anode D.P.			
9	No Connection	Cathode D.P.	Anode D.P.	Cathode D.P.			
10	Cathode C	Cathode C	Anode C	Cathode B			
11	Cathode G	Cathode G	Anode G	Cathode A			
12	No Pin	No Pin	No Pin	No Pin			
13	Cathode B	Cathode B	Anode B	Anode A			
14	Common Anode	Common Anode	Common Cathode	Anode B			













DISCLAIMER

FAIRCHILD SEMICONDUCTOR RESERVES THE RIGHT TO MAKE CHANGES WITHOUT FURTHER NOTICE TO ANY PRODUCTS HEREIN TO IMPROVE RELIABILITY, FUNCTION OR DESIGN. FAIRCHILD DOES NOT ASSUME ANY LIABILITY ARISING OUT OF THE APPLICATION OR USE OF ANY PRODUCT OR CIRCUIT DESCRIBED HEREIN; NEITHER DOES IT CONVEY ANY LICENSE UNDER ITS PATENT RIGHTS, NOR THE RIGHTS OF OTHERS.

LIFE SUPPORT POLICY

FAIRCHILD'S PRODUCTS ARE NOT AUTHORIZED FOR USE AS CRITICAL COMPONENTS IN LIFE SUPPORT DEVICES OR SYSTEMS WITHOUT THE EXPRESS WRITTEN APPROVAL OF THE PRESIDENT OF FAIRCHILD SEMICONDUCTOR CORPORATION. As used herein:

- Life support devices or systems are devices or systems which, (a) are intended for surgical implant into the body, or (b) support or sustain life, and (c) whose failure to perform when properly used in accordance with instructions for use provided in the labeling, can be reasonably expected to result in a significant injury of the user.
- A critical component in any component of a life support device or system whose failure to perform can be reasonably expected to cause the failure of the life support device or system, or to affect its safety or effectiveness.